Small MPS **Mobile Floor Base** ASSEMBLY MANUAL

Helpful Tools



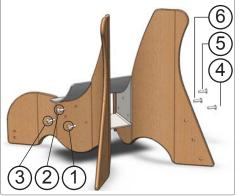
Model# 79XXXXXX Revision 06/22 UMMPSSMB06-22LIT

Included Parts:

- > A. Wooden Sides
- > B. Metal Seat Pan
- > C. Metal Back Bracket
- > F. Bolts (16x) > G. Nuts (16x)
- > D. Front Caster Brackets (2x) > H. Caster Nuts, Bolts, Washers (4 ea)

> E. Casters (4x) (2 with Brake)

Step 1: Attach Seat Pan



Attach (B) metal seat pan to (A) wooden sides with (6x) bolts. Install bolts in numeric order. Finger-tighten bolts until snug.

Step 3: Attach Front Brackets



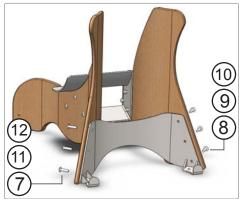
Attach (D) front brackets to (A) wooden sides with (4x) bolts. Finger tighten bolts first, then securely tighten with wrench. (Important : attach bracket to inside as shown)

Step 2: Attach Rear Bracket

В

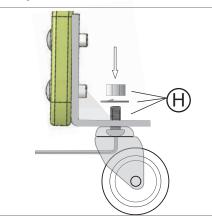
Ē

 \cap



Attach (C) metal back bracket to (A) wooden sides with (6x) bolts. Finger tighten bolts first, then securely tighten the rear bracket bolts and seat pan bolts with wrench.

Step 4: Attach Casters



Install brake casters in the rear for stability. Use allen key to insert bolt up through the caster and bracket. Tighten nylon nuts with a crescent wrench. Note: Maintain tight screws.



MPS Attachment Strap 1



Secure tightly the Bottom Strap under Mobile Floor Base.

Tray Storage

5 Year Limited Warranty

Special Tomato warrants to the original retail purchaser of the Multiple Position Seat product, that if any part or component proves defective in material or workmanship within five years of the purchase date, the defective part will be repaired or replaced (at Special Tomato's discretion) free of charge. Warranty service may be performed by an authorized service center or at Special Tomato's discretion.

- This warranty does not cover normal wear and tear, or damage caused by accident or misuse.
- To exercise this limited warranty, the user should first obtain a Return Authorization Number from Special Tomato.
- The product must be delivered with charges pre-paid (UPS recommended) to the factory or to an authorized service center, together with a copy of the original invoice, the Return Authorization Number and a written description of the problem.

Customer Service

Toll Free:1.866.529.8407International:1.315.429.8407Fax:1.315.429.8862

Product Care

- Do not submerge in water. Use a mild detergent/cleaner to wipe the chair periodically.
- To extend the life of the hook and loop strips, comb out the hook portion (hard side) to remove lint and other debris.

Notice

Use only Special Tomato accessories and parts on Special Tomato products. Special Tomato parts are not interchangeable with other manufacturers' products. Replace any worn parts immediately for safety. © 2022 Bergeron By Design.




BERGERON HEALTH CARE

© 2022 Bergeron Healthcare 15 South Second St. Dolgeville, NY 13329 1-866-529-8407



Global Carehab HOLMSTRUPGAARDVEJ 11 8220 BRABRAND DENMARK +45 24 65 55 50

MPS Attachment Strap 2



Secure tightly the Rear Strap around Mobile Floor Base.